
Komatsu introduces the world's first standard hybrid AC servo press. Brilliantly combining the toggle link drive of forging press models with that of modern and efficient AC servo drive systems, the new "Free Motion" of the slide motion path brings together the productivity of a mechanical press with the motion control of a hydraulic press.

**MAN** Komatsu demonstrates continued engineering excellence with a series of single-point servo presses in standard models ranging from 35 to 200 metric tons as well as standard models in two-point and four-point straightside frames up to 2,500 tons – offering size and capacity that no one else can deliver. As a result of the worldwide acceptance of Komatsu AC servo presses, the company further expands its servo technology division.

**2000 Komatsu produces the world's first modular, servo-controlled,** multi-slide transfer press rated at 4,200 metric tons. The press features independent slide motion control for each of the seven slides.

**2006 Komatsu creates its Automation Technology Division to develop** new peripheral automation devices that enhance the technology and productivity advances of its AC servo presses. The division quickly brings new linear motor-controlled transfer feeders, high-speed tandem-line loader/unloader (H\*TL) and fully programmable AC servo die cushion automation to market, making Komatsu the first to offer a fully-integrated AC servo technology system in support of customer needs.

......



## H2W

K

S

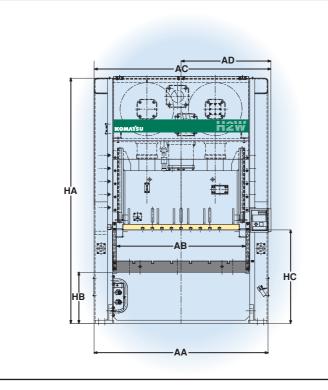
Str

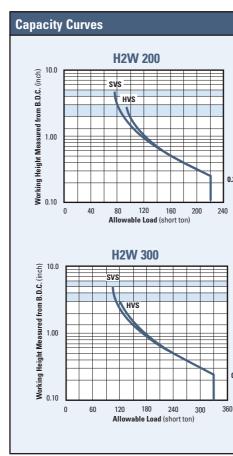
Side

Po

┚┉╹

### **General View**



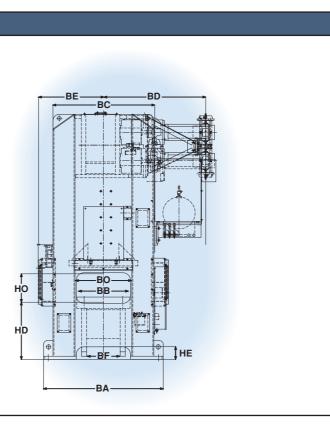


Dimensions inches																	
Item	Width			Depth					Height								
Model	AA	AB	AC	AD	BA	BB	BC	BD	BE	BF	BO	HA	HB	HC	HD	HE	но
H2W200	108.7	84.6	108.7	56.2	74.8	43.0	63.0	72.7	43.3	14.2	33.9	156.5	39.4	57.6	35.4	7.9	19.3
H2W300	125.6	94.5	125.6	64.8	87.4	47.2	75.6	74.1	49.6	21.3	38.6	181.7	45.3	60.8	43.3	9.8	20.9

Specifications											
Model		H2W	/200	H2W300							
Туре		s	н	s	н						
Max. Capacity	U.S. ton	22	20	330							
Rating Point	in.	0.28	0.20	0.24	0.20						
Stroke Rotation Pendulum	in. in.	9.8 4.3	5.9 N/A	11.8 4.72	6.7 N/A						
Speed Rotation Pendulum	s.p.m. s.p.m.	~50 70	~85 N/A	~40 ~55	~65 N/A						
Shutheight in.		19	9.7	23.6							
Slide Adjustment	in.	4.	.7	7.9							
Slide - Width	in.	72	2.8	82.7							
Slide - Depth	in.	43	8.0	47.2							
Bolster - Width	in.	84	1.6	94.5							
Bolster - Depth	in.	43	3.0	47.2							
Bolster - Thickness	in.	7	7	7.9							
Max. Upper Die/ To	oling Ib.	4,4	100	4,400							
Main Motor	Kw (qty)	55 (2)	60 (2)	60 (2)							

pecifictaions subject to change without notice.





200





300

## Komatsu: A Heritage of Innovation

Technological innovations that increase capacity, productivity and performance have been the hallmarks of Komatsu Press Division since its inception more than 80 years ago. Over the years, Komatsu has demonstrated a commitment to respond to customer demands and originate technologies and systems to meet the needs of a global marketplace. Today, Komatsu continues to build on its tradition of engineering excellence to create equipment that satisfies the complex demands of a competitive, highly technical and complex metal stamping industry.

Komatsu leverages its technologically-innovative capabilities for heavy equipment in the mining industry to create Komatsu Press Division and introduces its first low-maintenance stamping press, featuring the durable clutch-brake unit.

Komatsu perfects its proprietary plunger guide system, which produces 30 percent longer die improved part quality The plunger guide eliminates virtually all lateral movement, allowing tighter gib tolerances and precision slide movement. This technology quickly becomes an industry standard.

100 / Komatsu Press Division wins the Deming Prize for engineering **Deming Prize for engineering** excellence, the first Japanese press manufacturer to receive this coveted engineering award. This acknowledgment strengthens Komatsu Press Division's position as worldwide industry leader.

> Komatsu's Super-series of single point gap frame presses brings product standardization to the industry with standard models,

features and specifications for added value and performance.

IJ



**IDDER** In response to needs in the U.S. auto manufacturing market, Komatsu develops fully-automatic transfer presses that deliver high-productivity features, such as fully automated die change and the first servo-controlled transfer feeder.

High-strength, low-alloy carbon steel and other high-strength metals replace traditional metals in production of common stamped parts. Realizing the limitations of traditional flywheel-driven powered presses in forming these materials, Komatsu launches a comprehensive development process to bring modern CNC servo technology into the stamping arena. Komatsu engineers build on years of experience in servo drive systems.

#### The H2W Servo-driven Press:

#### **Designed for Superior Flexibility and Accuracy.**

- Ideal for progressive, transfer or manual die operations
- Incorporates modern, state of the art A.C. servo technology into mechanical stamping press designs
- Ability to control slide velocity throughout the stamping work being done-optimal slide motion can be set for any application
- Maintains constant working energy throughout stroke regardless of slide velocity
- Provides ability to dwell at position to allow timing of secondary work within the press cycle time
- · Improved part quality
- Increased die life
- Ability to program multiple motion paths before returning to top dead center
- Automatically maintain and adjust slide position to assure consistent die height
- Elimination of high maintenance mechanical components like the clutch-brake unit
- Controlled slide velocity can reduce the importance of die or part lubrication
- Reduces die tryout time and expense
- Saves energy cost by reducing electricity consumption

#### A Higher Level of Standard Equipment for Increased Performance

- Heavy plate, rigid frame construction
- Bolster thickness exceeds IIC standards
- Wide windows for transfer and progressive applications
- Single-piece, heavy duty true box-type slide, prepared for knockouts
- Precision plunger guide design
- Push-button controlled, motorized slide adjustment
- Mechanical slide lock mechanism
- Multiple gear reduction for greater torque capacity
- Precision oil-lubricated long 6-point gibs
- Hardened and ground helical gears
- Pneumatic counter balance
- 2 variable speed main servo motors
- Quick-responding, dependable hydraulic overload protector
- Shock resistant, pendant-mounted control
- T-stand for easy set-up and operation
- 100 job memory
- Safety block with interlock

#### The Komatsu Warranty

When a press is designed as a system, it should be expected to perform as a system without routine tear downs for wear items (the conventional "weak link" in our competitors' presses). That's why every Komatsu H2W press comes with a One Year Unconditional

Warranty on anything that rolls, slides or moves-parts and labor. Unlike other manufacturers, there is no hourly limit-your press is guaranteed to perform 3 shifts a day, 7 days a week, 365 days a year. With Komatsu systems engineering, it's possible to extract the full potential from your press, and the full revenue potential from every job.





Two Independen

rue Symmetric Unitized Straigh Side Frame

Cross-sectional area of sideframes exceeds nany tie-rod designs

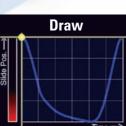
## Slide Machinin JIC Standard "T" Slots

**Bolster and** 

C Standard pin holes in bol Prepared for Mechanical Knockouts - JIC nockout pattern

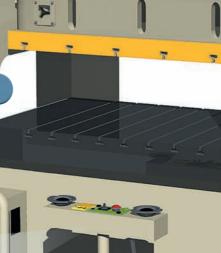
#### T-Stand

All switches and push-butto necessary for ordinary pres operation, including motorizy slide adjustment

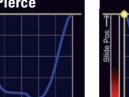


#### Komatsu H2W Series Hybrid A.C. Servo Straight Side Power Presses

KOMATSU



# Pierce





# Standard Features

### Symmetrical Unitized Frame

Engineered quality. The H2W employs an extremely rigid balanced symmetrical design. Komatsu utilizes its welding and frame design technologies to engineer the one-piece welded frame, providing the rigidity of the larger tonnage straight sides



at an affordable cost. H2W also offers a wide window for transfer and progressive applications. With all this, you get the Komatsu standard of uncompromising accuracy and high part consistency stroke after stroke.

#### **O** Accuracy within microns

A Linear Glass Scale is mounted to each side of the frame of the press L to monitor slide position, assuring repeatable die height consistency at the bottom of the stroke where the work is being done. The linear scales are mounted to a sub-frame, fixed at the bottom to assure slide position accuracy and allowed to "float" at the top while the press frame is under load.



#### **Independent Servo Drive System.**

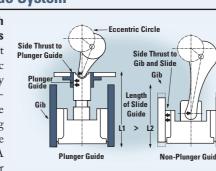
...with auto die height adjustment. The H2W series incorporates a dual servo drive system with independent control **U** and monitoring of each connection point's (right/left) actual position. The press control monitors the slide position from both sides to assure consistent part quality. The independent right/left controls allow for slide tilt

correction felt during eccentric loads. The H2W keeps slide tilt at a minimum during eccentric load conditions. height adjustments are atically made during ious operation of the vstem reliability is assured nt position monitoring of nain shaft angle detector, notor encoder and actual slide position by the linear scale.

#### **I** Plunger Guide System

#### Designed for high precision and less die wear. Thrust

load from eccentric motion is absorbed by the plunger guide system. The plunger guide is the primary guiding force, preventing side load on the gibs. A size-specific plunger

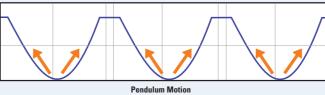


guide is engineered for each different press model, providing maximum performance for each unit. Komatsu also employs full-length gibs that capture the entire length of the slide guide. Gib tolerances are set to Komatsu's tolerances of 0.0015" nom. per gib with oil (not grease) lubrication, allowing them to last up to 200 times longer than conventional gibs. Together, the plunger guide and gib surface area of the Komatsu H2W add up to 4 - 5 times the guiding surface area of our nearest competitors. Less routine gib maintenance, less die wear and higher part accuracy are the positive end result, which can translate into improved profits for you.

#### Drive system and control

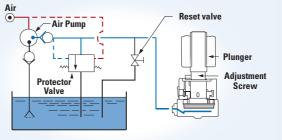
**Komatsu's unique combination** of a high-torque gear box with a standard, high-efficiency AC servo motor allows for a compact and efficient drive system. The resulting symmetrical motion

curve of the drive allows for increased productivity through the incorporation of a pendulum mode of operation. Dies requiring shorter stroke for operation can achieve increased productivity while maintaining the full benefts of the servo drive system..



#### Hydraulic Overload Protector

**Helps prevent damage to the press and dies**. All Komatsu presses are equipped with a hydraulic overload protector, a U standard feature that has been standard for decades, helping to protect against damage to the press or die sets. If the rated load is exceeded, the press stops automatically. Since the hydraulic pressure can be released easily, operations can be resumed smoothly even if jamming occurs.



## **7** SIT IV<sup>®</sup> - System Integrated Terminal

Advanced electronics technology provides user-friendly operation and outstanding reliability. The SIT IV electronic press control unit is designed to provide the fastest, easiest, and most reliable control available for all press functions. Included as standard equipment on the Komatsu H2W press, SIT IV incorporates all the latest thinking in press control unit design.

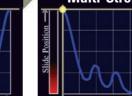
- language description of fault messages.
- equipment, such as electronic coil feeds.
- including Push Buttons for slide adjustment.
- and actual press speed, plus crank angle.
- cataloging and referencing. • 8.4" Color Screen
- Built in Comm. Port for optional V-I-S • Digital Total Counters
- 1-production, re-settable 1-lot (pre-set), re-settable
- 4 Electronic rotary cams
- 1- Pneumatic air ejector with cam
- Mode Selections: (1) Off, (2) Inch, (3) Single Stroke, (4) Continuous
- Optional Modes:

Simple guidance. SIT IV displays operational procedure guidance for select press functions. Intuitive, user-friendly prompts guide press operators in a logical series of steps, for faster, more reliable press set up and operation. The SIT IV pendant is also used for all motion programming. Slide velocity is adjusted in percentage values. When a velocity change is desired, the exact position where this change occurs can be set by actual slide position or in degrees of operation. The slide motion can be programmed to multiple stages before a complete return to Cycle Start Position (CPS) must occur.

- Solid-state control

Digital display for improved operation performance. Digital display of the crank angle and electronic angle detectors provide increased accuracy for press operations. Automatic operation setting and die set-up functions are easier and faster for press operators, with precise, reliable settings every time. To protect the integrity of all electronic systems and provide additional safety, monitor lamps indicate defects in circuits of all electronic systems, and faults are detected instantly





All information necessary for press set-up, start-up, operation and diagnostics is available in one display, at the touch of a button.

Language terminology and graphics are user-friendly, easily understood by the press operator in plain view in one central location on the digital display. Display also includes plain

SIT IV has the ability to integrate with current press room

• Operator "T-stand" control interface houses all switches and push-buttons required for ordinary press set-up and operation,

· Die Data Recording function can store and retrieve data, including cam and fault detection angle as well as production performance. Also includes digital display of "stored" press speed

Alpha-numeric entry of die name and memo data for easy

(1) Automatic Single Stroke, (2) Automatic Continuous

#### Extensive use of electronics gives outstanding reliability.

• Integrated Circuits are used for all control circuits • Increased safety, longer operation life and high reliability



# **Optional Features**

Electronic Load Monitor (2-channel) Load monitors are available to continuously monitor loads in all press operations, including blanking, bending, drawing, etc. The monitor also detects die overloads and underloads during operation. In addition, balanced die load is achieved by measuring the off-center-load, thus extending press and die life. (Note: required for VIS)

Increased Job Storage Memory Vibration Isolating Pad

**Emergency Stop Receptacle** 

Slide Knockout (mechanical)

Adjustable Hydraulic Overload

Photoelectric Safety Equipment Quick Die Change

Interface

**Pneumatic Die Cushions** Air Eiector with Cam **Coil Line Interface** 

Additional set of 4 Electronic Rotary Cams

Graphic Load Monitor with Reverse Load

#### Quick Die Equipment

Hydraulic die clamps available in either lever or cylinder type. Hvdraulic die lifters.

Mechanical draw out rails.

(note: re-machining of "T" slots may be required)

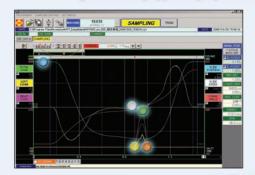
Warning - For protection of the operator, point of use guards should be used at all times. The H2W press does not include O.S.H.A. recommended point of protection guards.

**Note** - Immediate Stopping Performance monitor and control reliability. This control meets the current requirements of O.S.H.A. Standards Section 1910.217, ANSI B11.1, and CSA Z142.

Automation Complete turn-key Komatsu designed press systems including coil lines, die carting and systems engineering tailored to your specific application.



Monitor slide motion and velocity, and make adjustments - right from your USB-equipped laptop or PC!



Slide motion (from actual operation) Touch speed

Maximum loading point

Monitors precise touch points

End of forming process